Global Meningitis Genome Library: The Power of Curation



UNIVERSITY OF OXFORD 1Department of Pielo

Holly Bratcher¹, Kasia Parfitt^{1*}, Keith Jolley¹, Martin Maiden^{1*}



¹Department of Biology, University of Oxford, United Kingdom *Corresponding authors: kasia.parfitt@biology.ox.ac.uk and martin.maiden@biology.ox.ac.uk

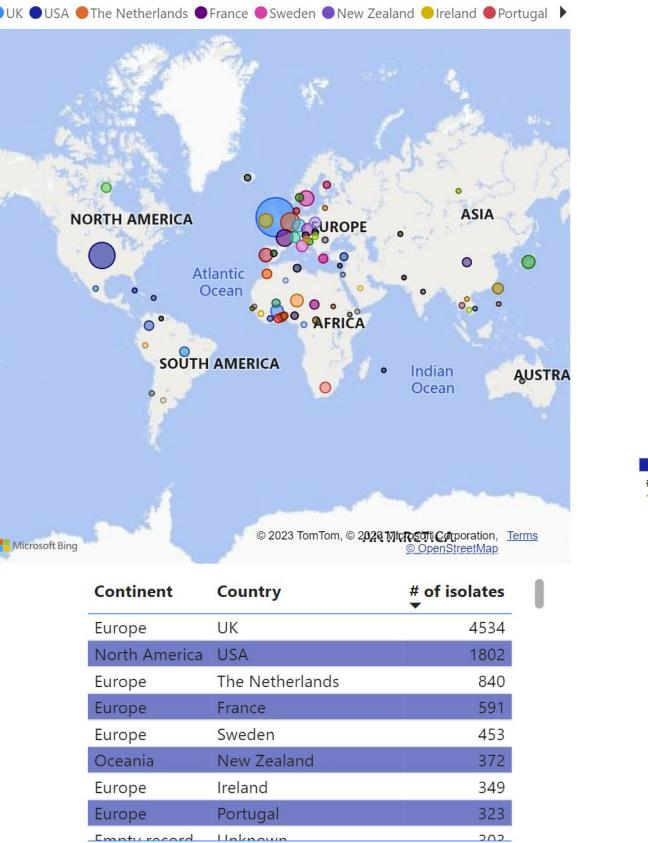
Meningitis remains a major public health challenge globally. The goal of the Global Meningitis Genome Library (GMGL)¹ within PubMLST² is to co-ordinate and host publicly available genome libraries for curated sets of meningitis-causing bacterial pathogens. It was built to address the WHO's roadmap to combatting meningitis. A curated library is defined as a coherent set of isolates which preferably include provenance records, annotated genome sequence data, and are linked to published literature.

1. CURRENT DATABASE ISOLATES

2. PROVENANCE & MISSING DATA

.4,428 1,000 800 600 400 9.606 Europe 200 1.933 North Americ 1,354 Africa Asia Oceania 245 South America

Figure 1 | World map illustrating the number of current isolates in the GMGL. The colour code on the left-hand side represents the total number of isolates present in each country. There are a total of 14,428 genomes in the database, spanning 6 continents. Europe has the bight set number of isolates (n = 0.606)



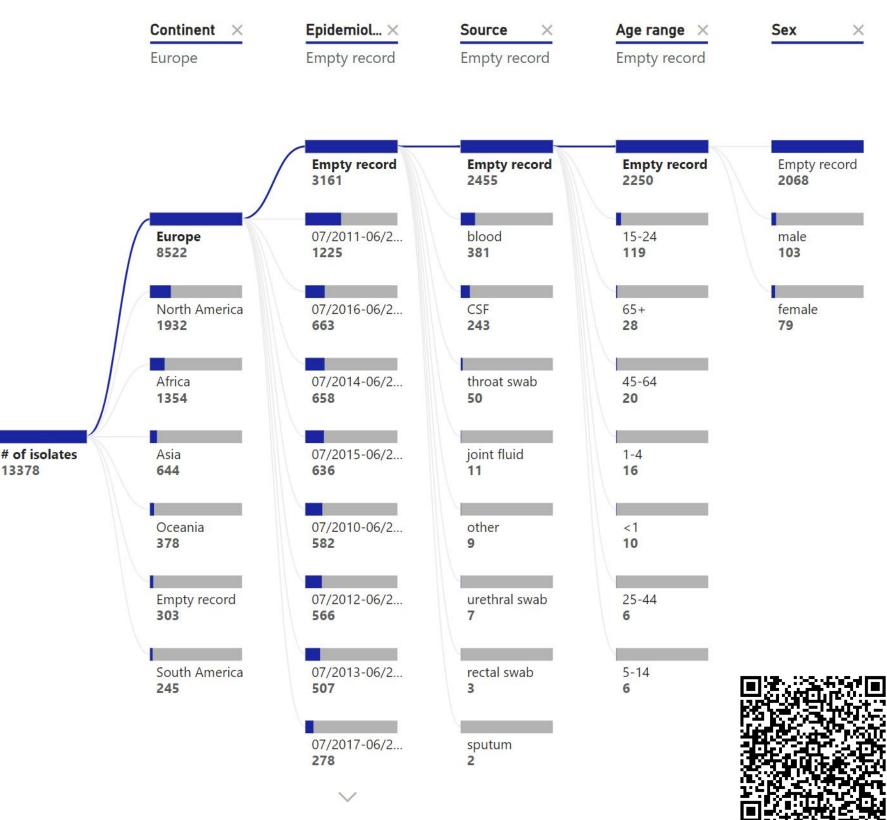


Figure 2 | Screenshot from a dashboard (created by Margaret Varga, University of Oxford) which illustrates the missing provenance data within the GMGL database. The map shows the number of isolates in the database for each country (the bigger the circle, the greater the number of isolates). The right-hand side shows an example of a flow diagram which displays the amount of provenance data available for each country.

3. DATA ENTRY & REUSE

4. STUDIES

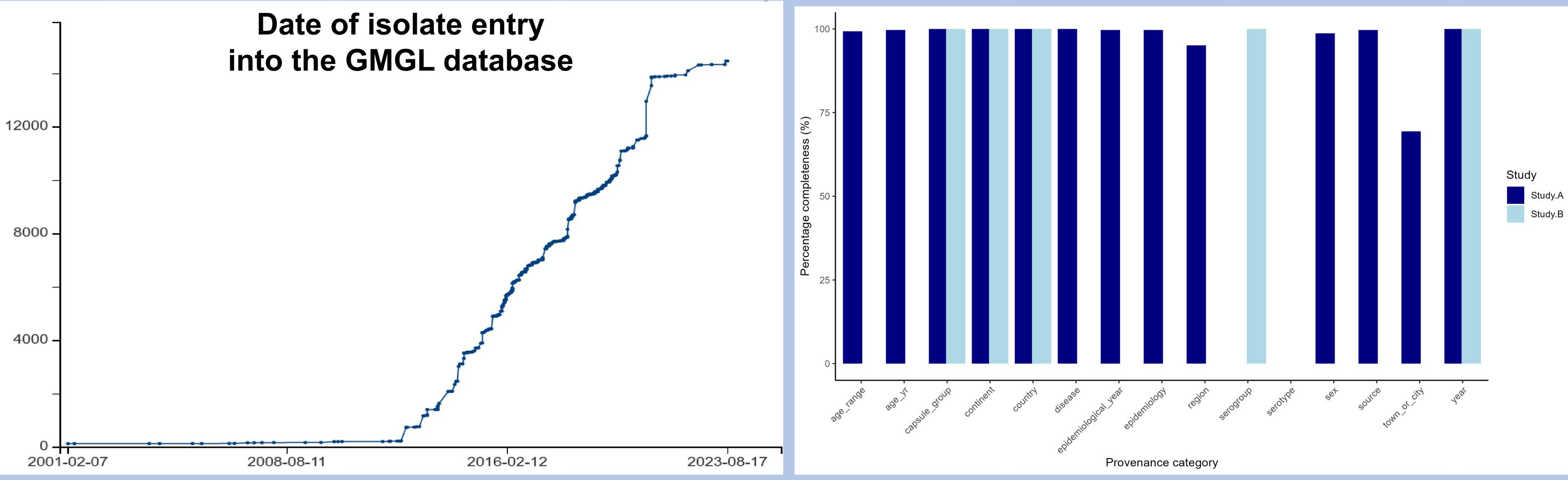


Figure 3 | Dates the *N. meningitidis* isolates were entered into the GMGL database (2001-2023). The graph is cumulative so illustrate the total number in the database at each time point.

Figure 4 | Percentage completeness (%) of two anonymised datasets. Study A represents a more complete set of isolates with provenance data. Study B represents an isolate dataset which is less complete in terms of provenance data.

5. FUTURE DIRECTIONS

6. REFERENCES



To improve the genome-associated metadata in the GMGL through i) gathering information from the published literature and ii) confirming/contacting publication authors.

¹Rodgers E, Bentley SD, Borrow R, *et al.* The global meningitis genome partnership. J Infect.
2020 Oct;81(4):510-520. doi: 10.1016/j.jinf.2020.06.064. Epub 2020 Jun 29. PMID: 32615197.
²Jolley KA, Bray JE, Maiden MCJ. Open-access bacterial population genomics: BIGSdb software, the PubMLST.org website and their applications. Wellcome Open Res. 2018 Sep 24;3:124. doi: 10.12688/wellcomeopenres.14826.1. PMID: 30345391; PMCID: PMC6192448.
³Brehony C, Rodrigues CMC, Borrow R, *et al.* Distribution of Bexsero[®] Antigen Sequence Types (BASTs) in invasive meningococcal disease isolates: Implications for immunisation. Vaccine.
2016 Sep 7;34(39):4690-4697. doi: 10.1016/j.vaccine.2016.08.015. Epub 2016 Aug 9. PMID: 27521232; PMCID: PMC5012890.