Invasive Meningococcal Diseases in southern Vietnam INSTITUT PASTEUR in a ten year period from 2012 to 2021

Thanh V. Phan¹, Vo T. T. Dai¹, Ho N. L. Thuy¹, Pham D. Quang², Luong C. Quang³, Cao M. Thang¹, Nguyen V. Thuong³, Muhamed-Kheir Taha⁴, Nguyen V. Trung²

¹Microbiology and Immunology Department, ²Pasteur Institute of Ho Chi Minh City, Vietnam; General Planning Office and Training Center, Pasteur Institute of Ho Chi Minh City, Vietnam; General Planning Office and Training Center, Pasteur Institute of Ho Chi Minh City, Vietnam; General Planning Office and Training Center, Pasteur Institute of Ho Chi Minh City, Vietnam; General Planning Center, Pasteur Institute of Ho Chi Minh City, Vietnam; General Planning Center, Pasteur Institute of Ho Chi Minh City, Vietnam; General Planning Center, Pasteur Institute of Ho Chi Minh City, Vietnam; General Planning Center, Pasteur Institute of Ho Chi Minh City, Vietnam; General Planning Center, Pasteur Institute of Ho Prevention, Pasteur Institute of Ho Chi Minh City, Vietnam; ⁴Invasive Bacterial Infectious Unit and National Reference Centre for Meningococci and Haemophilus influenza, Pasteur Institute, Paris, France.

| Introduction | Results (continued) |
|--------------|---------------------|
|--------------|---------------------|

| | Neisseria meningitidis (Nm), encapsulated one of six | All 20 isolates determined susceptibility were resistant/reduced susceptible to at | |
|------------------------|---|--|--|
| Northeast | most popular serogroup A, B, C, W, Y, and X, causes | last one antibiotic. Of those, thirteen resisted chloramphenicol (MIC from 32 to 256 | |
| | Invasive Meningococcal Disease (IMD), including meningitis | mg/L), eleven were intermediated penicillin (MIC at 0.19 - 0.38 mg/L), five resisted | |
| Red River | and sepsis. In South Vietnam, this severe infection was first | ciprofloxacin (MIC at 0.19 - 0.5 mg/L), and one was reduced susceptibility to | |
| | noticed in South Vietnam in the 1950s, with 12 cases, while | ceftriaxone, with MIC at 0.125 mg/L. The reduced susceptibilities to penicilline and | |
| North Central Coast | two major outbreaks was reported in the 1970s. NmC | ciprofloxacin were associated with alternation of penA and gyrA, respectively, while | |
| | played main role in the second epidemic, presenting 96% of | chloramphenicol resistance was due to <i>catP</i> gene. | |

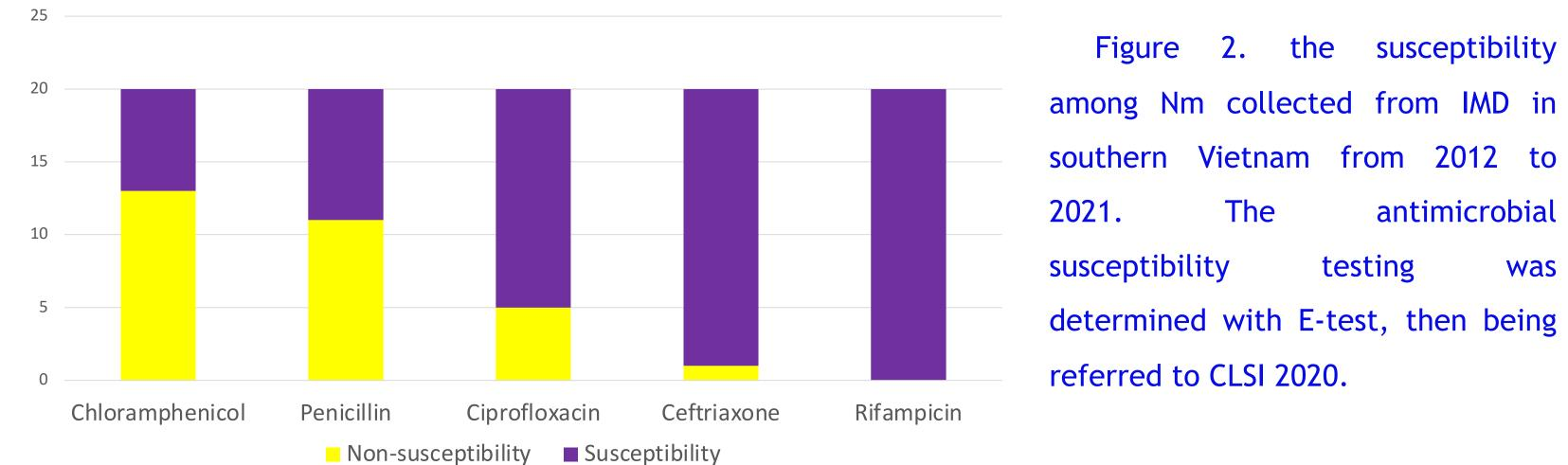


eu main role in lie second epidenne, presenting 70/0 or the cases and a fatality rate of around 25% among roundly 7000 patient-cases (1). Since then, IMD has been poorly documented and characterize in the country.

This work aimed to describe IMD in the Southern over ten years from 2012 to 2021 as well as to characterize the strains collected from the cases.

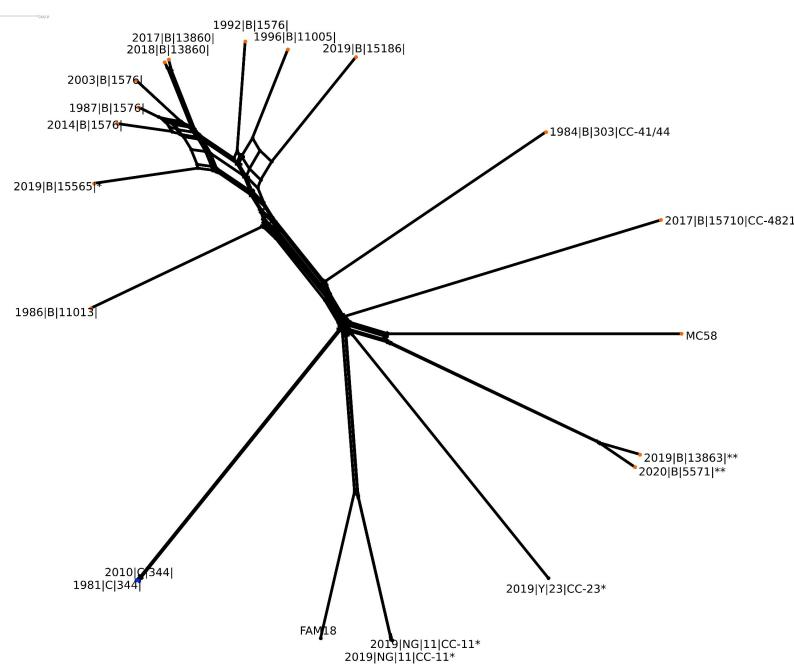
Methods

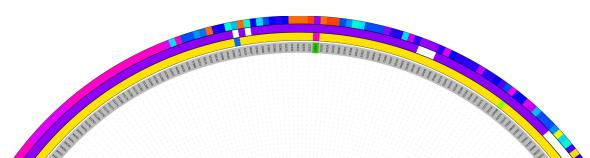
The Surveillance Samples: CSF, blood, Case report forms petechial swabs



Multilocus Sequence Typing and Genotyping

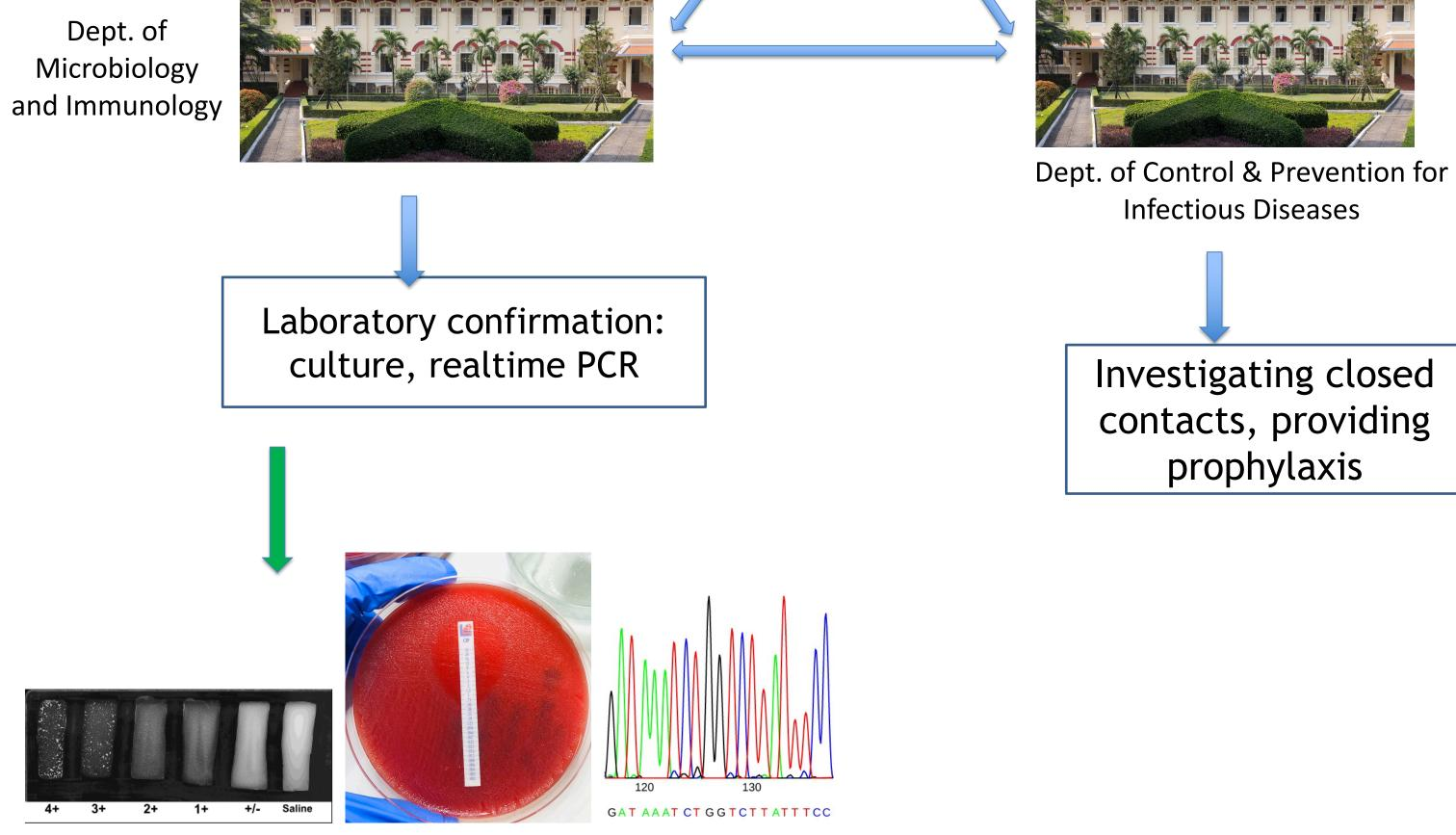
Analyzing 31 MLST profiles we found 16 different STs which belonged to 3 clonal complexes, including CC4821 (n=3), CC41/44 (n=1), and CC162 (n=1). Two-third (n=20) of strains belonged to a lineage of ST-1576, not assigned a CC, which included seven different ST. The most common genotype among NmB was B:P1.19,15;F4-6:ST-1576 (n=7) while 2 NmC were C:P1.5-1,2-2;F5-8:ST-4821 clonal complex.





antimicrobial

was



Results

Totally, 54 cases were laboratory-confirmed over ten years, of which 34 (63%) were positive with realtime PCR only while 20 cases were confirmed by bacterial culture.

Figure 3: The relationship ST-1576 among IMD strains in Vietnam. The network was based-on gene-by-gene approach, displayed with Splitstree v4. Orange spots represent for NmB, blue for NmC and black for others; *sexually transmitted infectious Nm.

Figure 4. The relationship between 13 NmB in south Vietnam to 370 NmB in Asia. The neighbor-joining tree was generated using the Genome Comparator, being annotated and visualized by iTOL. The inner represents for country, the middle indicates clonal complex, and the outer illustrates for year.

Conclusions

NmB dominated the cases of IMD in southern Vietnam during the last decade. It is noteworthy that more than half of the isolates were resistant/non-susceptible to antibiotics (penicillin, ciprofloxacin, and ceftriaxone) used for prophylaxis and treatment of IMD. Chloramphenicol-resistant ST-1576 was first detected in Vietnam in

Children under five and teenagers aged between 18 and 24 accounted for 78% of the

cases (42/54). NmB was the most dominant, accounting for 93% of the cases (50/54).

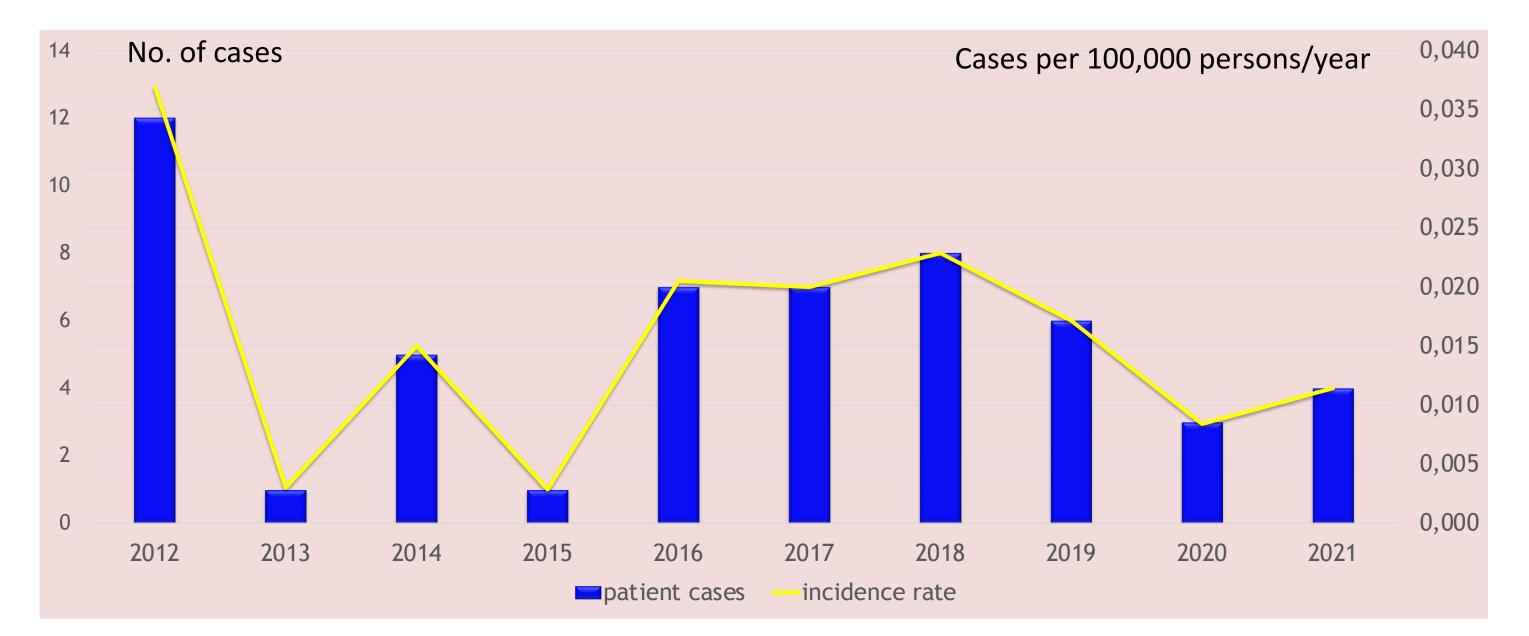


Figure 1. The incidence rate of IMD in southern Vietnam within a period of ten years, with it averaging 0.02 case per 100,000 individuals per year.

1998 (2) and accounted in our current study for approximately two-thirds of the cases. The ST-1576 lineage differs from other genotypes in Asia. It seems now to spread across Southeast Asia after the acquisition of chloramphenicol resistance and more recently other antibiotic resistance. Our data has important implications on NmB vaccination and

continued surveillance of antimicrobial resistance among meningococcal strains.

Acknowledgements

This work received funding from Pasteur Institute network and that from Vietnamese Ministry of Health for implementing annually surveillance for the southern. I also received financial support under a Travel Grant from MRF for attending the meeting. The authors specially thank to all medical staff who involved to this surveillance.

Contact: thanhpv@pasteurhcm.edu.vn. MRF Conference 2023, 7-8th November 2023, the British Museum, London. Ref: 1. Oberti et al, J. Bull. World Health Organ. 59, 585–58590 (1981). 2. M Galimand et al. N Engl J Med. 1998;339(13):868-74.